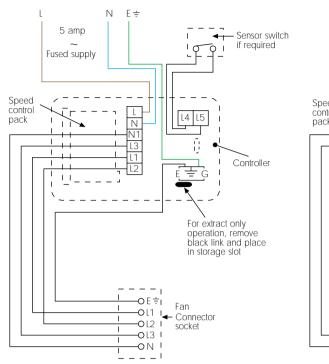
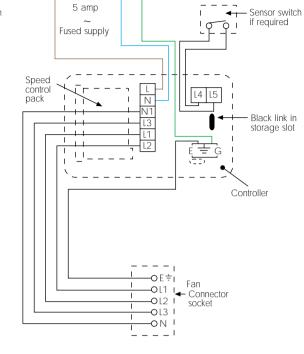
Wiring Diagrams

T-SERIES SURFACE MOUNTED CONTROLLER

FOR REVERSIBLE OR EXTRACT ONLY OPERATION

FOR INTAKE ONLY OPERATION





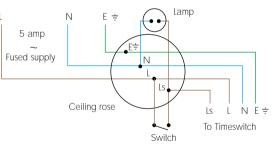
From ceiling rose Ls L N E÷

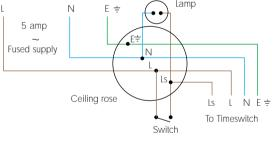
TIMESWITCH FOR T-SERIES

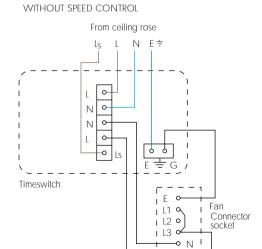
FOR LIGHT CIRCUIT

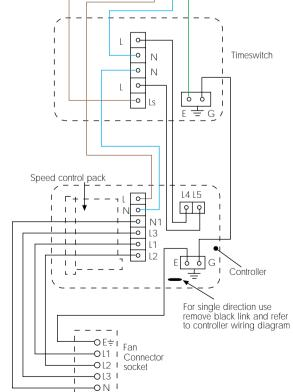
Vent-Axia.

WITH SPEED CONTROL





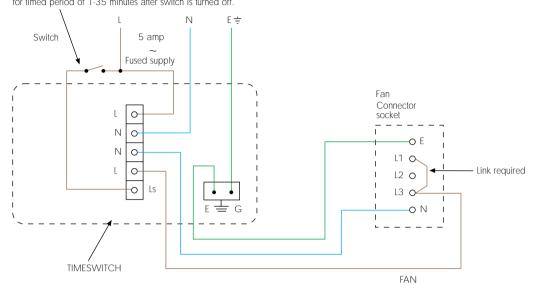




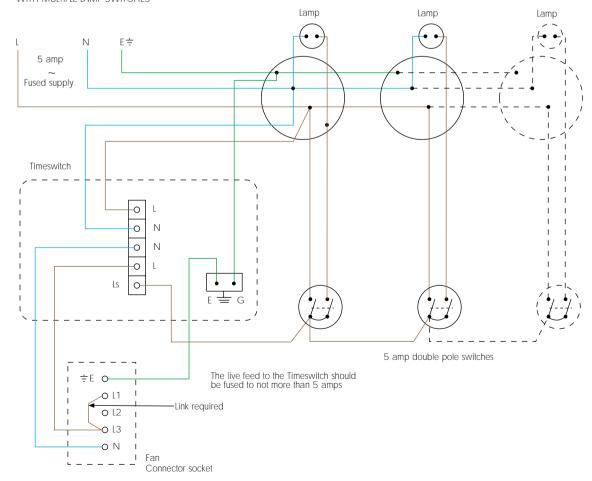
TIMESWITCH FOR T-SERIES (CONT'D)

WHEN USED WITH A SWITCH NOT CONNECTED TO A LAMP

Equipment to be timed is supplied when this switch is on, and remains supplied for timed period of 1-35 minutes after switch is turned off.



TIMESWITCH WITH MULTIPLE LAMP SWITCHES



Vent-Axia